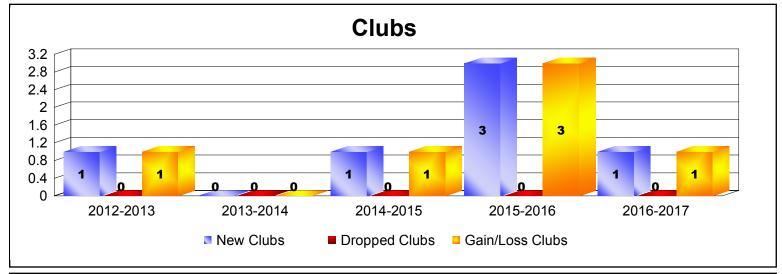
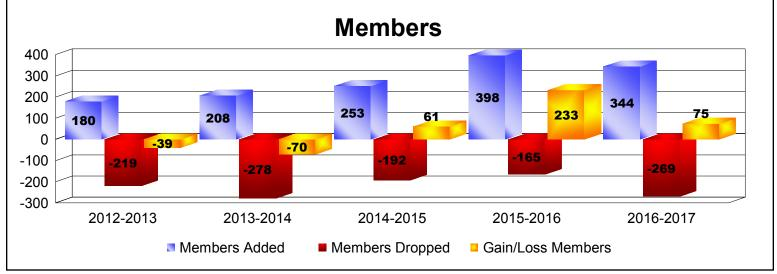
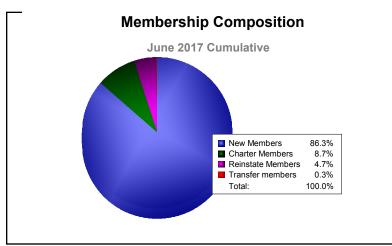
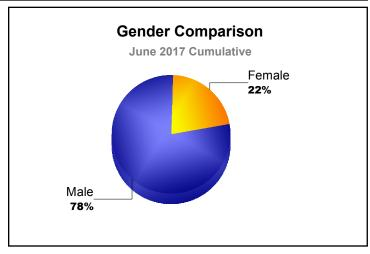
District 3234D1 As of June 2017 Cumulative

Year	New Clubs	Dropped Clubs	Gain/ Loss Clubs	New Members	Charter Members	Reinstate Members	Transfer Members	Total Member Added	Total Members Dropped	Gain/ Loss Members
2012-2013	1	0	1	149	22	9	0	180	-219	-39
2013-2014	0	0	0	166	9	32	1	208	-278	-70
2014-2015	1	0	1	207	34	10	2	253	-192	61
2015-2016	3	0	3	292	90	6	10	398	-165	233
2016-2017	1	0	1	297	30	16	1	344	-269	75
Average	1	0	1	222	37	15	3	277	-225	52









MBR0065 Page 1 of 1 7/21/2017 12:52:09PM